

# **Duct/Immersion Temperature Sensor**

For measuring temperature in duct applications. In connection with a stainless steel or brass thermowell also applicable for pipe applications. IP65 / NEMA 4X rated enclosure.





T	A	<b>!</b> _	
Type	( )\/c		w

Туре	Output signal	Probe length	Probe diameter
01DT-1MN	NTC10k Pre (10k3)	150 mm	6 mm
01DT-1MP	NTC10k Pre (10k3)	200 mm	6 mm

Technical Data		
Electrical data	Electrical connection	Removable spring loaded terminal block max. 2.5 mm <sup>2</sup>
	Cable entry	Cable gland with strain relief Ø68 mm
Functional data	Output signal passive temperature	NTC10k Pre (10k3)
	Application	Air Water
Measuring data	Measuring values	Temperature
	Measuring range temperature	-50150°C [-60300°F]
	Accuracy temperature passive	±0.2°C @ 25°C [±0.35°F @ 77°F]
	Measuring current	<2.7 mA @ 25°C [77°F]
	Time constant τ (63%) in air duct	typical 210 s @ 0 m/s typical 46 s @ 3 m/s
	Time constant τ (63%) in water pipe	with thermowell A-22P-A and thermal contact fluid typical 7 s with thermowell brass typical 9 s with thermowell stainless steel
Materials	Cable gland	Plug Adapter: PA66, black Nut: PA6, black
	Housing	Cover: Lexan, orange Bottom: Lexan, orange Seal: 0467 NBR70, black UV resistant
	Probe material	V4A (1.4404)



Technical data sheet	01DT-1M
1 Continual data officet	

#### Safety data

Ambient humidity	Max. 95% r.H., non-condensing
Ambient temperature	-3550°C [-30120°F]
Fluid temperature	-50150°C [-60300°F]
Housing surface temperature	Max. 90°C [195°F]
Protection class IEC/EN	III Safety Extra-Low Voltage (SELV)
Protection class UL	UL Class 2 Supply
EU Conformity	CE Marking
Certification IEC/EN	IEC/EN 60730-1
Certification UL	cULus acc. to UL60730-1A/-2-9, CAN/CSA E60730-1:02/-2-9
Degree of protection IEC/EN	IP65
Degree of protection NEMA/UL	NEMA 4X
Quality Standard	ISO 9001

### Safety notes



This device has been designed for use in stationary heating, ventilation and air-conditioning systems and must not be used outside the specified field of application. Unauthorised modifications are prohibited. The product must not be used in relation with any equipment that in case of a failure may threaten humans, animals or assets.

Ensure all power is disconnected before installing. Do not connect to live/operating equipment.

Only authorised specialists may carry out installation. All applicable legal or institutional installation regulations must be complied during installation.

The device contains electrical and electronic components and must not be disposed of as household refuse. All locally valid regulations and requirements must be observed.

## Remarks

### General remarks concerning sensors

Due to self-heating with 2 wire passive sensors, the supply wire current affects the measurement accuracy. So the supply current should not be higher than the measuring current values specified in this data sheet.

When using lengthy connecting cables (depending on the cross section used), the cable resistance must be taken into account. The lower the impedance of the sensor used, the greater the effect of the line resistance on the measurement, because it generates an offset.

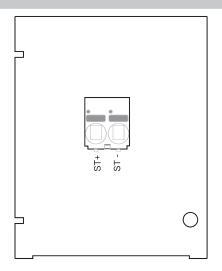
# Scope of delivery

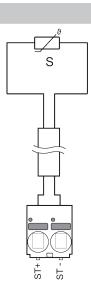
Scope of delivery	Description	Туре
	Mounting clip, with screws and adhesive foil	A-22D-A11



#### **Accessories** Optional accessories Description Type Mounting plate S housing A-22D-A09 Connection adapter, M20x1.5, for cable 1x6 mm, A-22G-A01.1 Optional accessories air Description Type Mounting flange for sensor probe 6 mm, up to max. 120°C [248°F], A-22D-A03 Mounting flange for sensor probe 6 mm, up to max. 260°C, Brass A-22D-A05 Recommended accessories water Description Type Thermowell pocket Stainless steel, 150 mm, G1/2", SW27 A-22P-A10 A-22P-A12 Thermowell pocket Stainless steel, 200 mm, G1/2", SW27 A-22P-A22 Thermowell pocket Brass, 150 mm, R1/2", SW22 Thermowell pocket Brass, 200 mm, R1/2", SW22 A-22P-A24 Syringe with thermal paste A-22P-A44 Compression fitting, Stainless steel, G 1/4" (external thread) for 6 mm, A-22P-A45 with cutting ring Cold barrier, Plastic, L 50 mm, for thermowell pocket A-22P-A.. A-22P-A51 A-22P-A53 Adapter for Siemens thermowell pocket

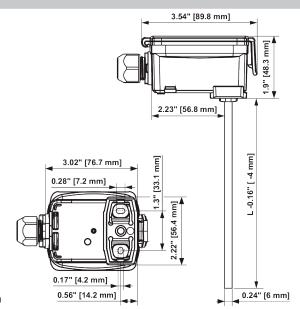
### Wiring diagram







### **Dimensions**



L = Probe length

Туре	
01DT-1MN	
01DT-1MP	

Probe length	Weight
150 mm	0.13 kg
200 mm	0.13 kg